

GTH[™]-4017 SX & GTH[™]-4017 EX

Specifications

Model	GTH [™] -4017 S	SX & GTH [™] -4017 EX
Measurements	Metric	Imperial
Lifting height maximum with outriggers	17.19 m	56 ft 5 in
Lifting height maximum without outriggers	16.72 m	54 ft 10 in
Lifting capacity maximum	4,000 kg	8,818 lbs
Lift capacity at maximum height	2,000 kg	4,409 lbs
Lift capacity at maximum reach	700 kg	1,543 lbs
Forward reach maximum	13.33 m	43 ft 9 in
Reach at maximum height	3.56 m	11 ft 8 in
▲ Height	2.44 m	8 ft
A Height at steering wheel	1.60 m	5 ft 3 in
♠ Width	2.32 m	7 ft 7 in
♠ Cab width	78 cm	2 ft 7 in
▲ Track	1.92 m	6 ft 4 in
♠ Wheelbase	2.95 m	9 ft 8 in
A Length at front wheels	4.83 m	15 ft 10 in
♠ Length at fork-holder plate	6.57 m	21 ft 7 in
▲ Ground clearance	35 cm	1 ft 2 in
♠ Overall width, outriggers extended	2.89 m	9 ft 6 in
▲ Overall length	7.77 m	25 ft 6 in
♠ Obstruction angle		40°
♠ Departure angle		46°

Productivity

Inside/outside turning radius	2.42 m/4.65 m	8 ft 1 in/15 ft 3 in			
Break-out force*	6,000 kg	13,228 lbs			
Towing capacity at dynamometer*	6,000 kg	13,228 lbs			
Drive speed max.	32 km/h	20 mph			
Fork-holder plate rotation	138°				
Chassis levelling on front axle	+/- 7°				
Tyres (DIN 70361)	405/70 24" PR14 8 holes wheel disc				
Lifting/lowering speed**	13 sec./8 sec.				
Extension/retraction speed**	sion/retraction speed** 22 sec./13 sec.				

Power

Engine	Perkins 1104 D-44T turbo diesel 99 hp (74 kW), stage III				
Transmission	Hydrostatic vari	iable displacement pump			
	linked to variable displacement motor.				
	Both p	iston type.			
Service pumps	Boom & control system gear pump type:				
	280 Bar, 99L/min.				
	Service brake gear pump type:				
	200 Bar, 46 L/min.				
Petrol tank capacities	135 L	30 gal			
Engine oil capacities	7 L	1.5 gal			
Hydraulic oil tank capacities	150 L	33 gal			

11,900 kg

Standards Compliance

Weight***

EU Machinery Directive 2006/42/EC

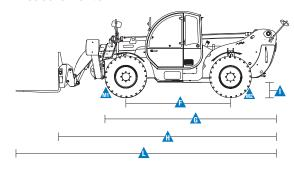
Operating cab conforms to ISO3471 (ROPS) and ISO3449 (FOPS)

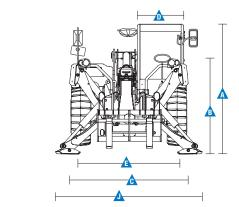
Low emission engine conforms to EU Directive 97/68/EC Stage III and 2004/26/EC

Noise emission conforms to EU Directive 2000/14/EC (LpA=83 dB, LwA=103dB)

Vibration levels according to EN13059:2002 (hand-arm <2.5m/s², whole body 0.44m/s²)

Measurements





www.genielift.co.uk www.genielift.me 02/13. Part No. B108030UK

26,235 lbs

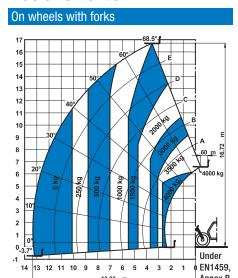
 $^{^{\}star}$ With 800 L shovel SAE J 732/80

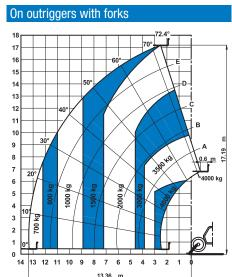
^{**} Without load
*** Weight will vary depending on options and/or country standards

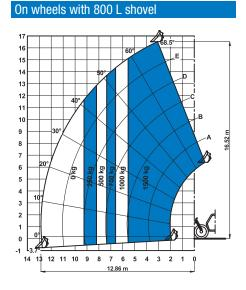


GTH[™]-4017 SX & GTH[™]-4017 EX

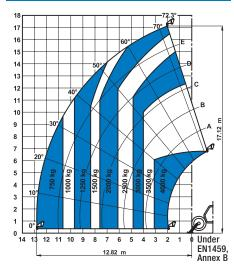
Load Charts



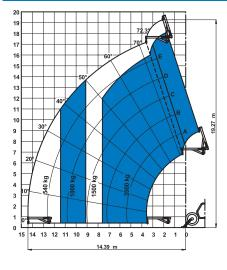




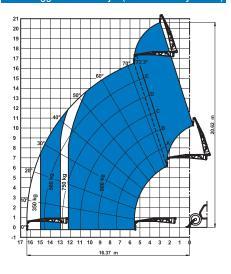
On outriggers with 5t fixed hook on plate



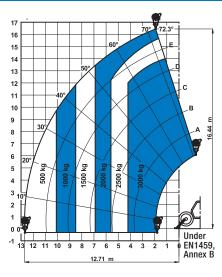
On outriggers with 2m jib (mechanical)



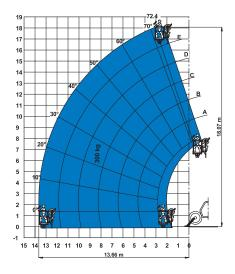
On outriggers with 4m jib (mechanical/hydraulic)



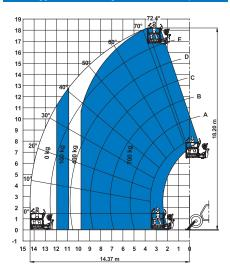
On outriggers with 3t hydraulic hoist



On outriggers with fixed work platform



On outriggers with rotating extendable work platform





GTH[™]-4017 SX & GTH[™]-4017 EX

Attachment Options

Fork attachments Part Number Description Payload Width Length Height Weight 55.0750.0033 1,625 mm Floating forks 4,000 kg 1,375 mm 1,125 mm 365 kg 55.0750.0002 FEM 3 plate and forks kit 4,000 kg 1,390 mm 1,505 mm 1,130 mm 380 kg Hydraulic FEM 3 forks 59.0601.5003 4,000 kg 1,370 mm 1,580 mm 1,130 mm 520 kg side-shift +/- 100 mm

Dimension References



Bucket and shovel attachments								
	Part Number	Description	Width	Length	Height	Weight	Hyd. flow max.	
	59.0201.9004	800 L loading shovel	2,435 mm	1,070 mm	940 mm	510 kg		
	59.0400.0000	500 L concrete bucket manual discharge	1,110 mm	1,110 mm	1,320 mm	230 kg		
	59.0400.1000	500 L concrete bucket hydraulic discharge	1,110 mm	1,110 mm	1,320 mm	244 kg	65/250 lt/min/bar	
	59.0400.2000	800 L concrete bucket manual discharge	1,110 mm	1,110 mm	1,520 mm	250 kg		
	59.0400.3000	800 L concrete bucket hydraulic discharge	1,110 mm	1,110 mm	1,520 mm	264 kg	60/220 L/min/bars	
	59.0401.2002	500 L concrete mixing bucket full hydraulic	1,000 mm	1,650 mm	900 mm	550/1,850 kg		
	59.0400.7000	Brick holder basket	800 mm	1,110 mm	1,150 mm	120 kg		

Handling and lifting attachments								
	Part Number	Description	Payload	Width	Length	Height*	Weight	
	59.0700.9002	5T fixed hook on plate	3,000 kg	1,335 mm	830 mm	1,071/1,115 mm	160 kg	
	59.0802.3007	2m/1250 kg mechanical jib	2,000 kg	1,335 mm	2,290 mm	800/1,080 mm	255 kg	
	59.0802.3008	4m/900 Kg mechanical jib	900 kg	1,190 mm	4,450 mm	980/1,130 mm	245 kg	
J. Comments	59.0802.3009	4m/900 kg hydraulic jib	900 kg	1,190 mm	4,450 mm	980/1,130 mm	250 kg	
	59.0901.9002	3T hydraulic hoist	3,000 kg	1,335 mm	830 mm	1,840/1,120 mm	350 kg	

Work platform attachments								
	Part Number	Description	Payload	Width**	Length	Height	Weight	
	59.1111.6001	Rotating and extendable +/-90° 3 persons max.	700 kg	2,520 mm up to 4,700 mm	2,110 mm	1,850 mm	920 kg	
	59.1111.6006	Fixed non extendable 2 persons max.	300 kg	2,300 mm	1,490 mm	1,710 mm	400 kg	

^{*} Legs folded up/down ** Stowed/extended

www.genielift.co.uk www.genielift.me 02/13. Part No. B108030UK



GTH[™]-4017 SX & GTH[™]-4017 FX

Features

Standard Features

Measurements

- 4,000 kg (8,818 lb) maximum lift capacity
- 17.19 m (56 ft 5 in) maximum lift height
- 13.33 m (43 ft 9 in) maximum forward reach

Productivity

- 4 x 4
- 4 wheel steer
- 3 steering modes:
 - front wheel steer
 - crab steer
 - coordinated steer
- Hydraulic line on boom
- Power assisted steering
- Front outriggers
- Hydrostatic transmission with variable displacement pump and motor
- Mechanical 3x1 joystick on GTH[™]-4017 SX
- Electro-proportional 4x1 joystick on GTH[™]-4017 EX
- Limited slip differential on front axle
- Chassis levelling on front axle +/- 7°
- Attachment holder plate mechanical coupling
- Two-section door (glass upper/steel lower)
- Angle and length indicators on boom correspond to load charts
- Adjustable suspended seat with operator detection seat contact switch
- Battery disconnection switch
- Large diameter steering wheel
- Front & rear windscreen wipers
- Sunshield
- Roof protection grid
- Two side view mirrors & rear fish eye mirror

Standard Features

- Front & rear lights
- Side mounted engine for easy access to components
- Oil immersed, multi-disc brakes on both axles
- Self activated parking brake hydraulically released
- Lockable fuel tank
- Maintenance collar
- Rear wheel alignment system
- Hydraulic inching by service brake pedal action
- Road/jobsite switch
- Stability and load control system:
 - Load moment indicator with LEDs
 - Audible alarm
 - Automatic lock-out of boom extension and lowering
 - Automatic lock-out of stabilisers
 - Automatic lock-out of rear axle

Power

 Perkins turbo diesel 99 hp (74 kW), stage III

Tyres

 405/70-24" PR14. 8 holes wheel disc (DIN 70361)



Options & Accessories

Productivity

- Air conditioning
- Main electrical line on boom
- Additional electrical line with cable reel on boom
- Additional hydraulic line on boom
- Hydraulic quick coupling for attachments
- GM-1 Articulation for Manitou attachments
- Adjustable spotlight on boom
- Adjustable spotlight on cab
- Windshield protection grid
- Wiper on cab roof
- 6 t towing hook
- Rear electrical socket
- Biodegradable hydraulic oil
- 10 t hydraulic jack + 24 mm box wrench
- Concrete mixing bucket pre-arrangement on GTH[™]-4017 EX
- Work platform attachment pre-arrangement on GTH[™]-4017 EX

Tyres and Wheels

Spare wheel 405/70-24" PR14

Attachments

- Floating forks L 1200 mm, section 120x50 mm
- Floating forks L 1200 mm, section 100x50 mm (UK only)
- FEM 3 plate and forks kit
- FEM 3 forks with hydraulic side-shift (+/-100 mm)
- 800 L loading shovel
- 500/800 L concrete bucket (manual or hydraulic discharge)
- 500 L concrete mixing bucket (full hydraulic)
- Brick-holder basket
- Fixed hook on plate
- 2 m mechanical extension jib, 2,000 kg capacity
- 4 m mechanical or hydraulic extension jib, 900 kg capacity
- 3 t hydraulic hoist
- Fixed work man platform on GTH[™]-4017 EX
- Rotating and extendable work man platform on GTH[™]-4017 EX

United Kingdom

The Maltings, Wharf Road, Grantham NG31 6BH, T: +44 800 988 3739 (toll free), Fax +44 (0)1476 584334, Email AWP-InfoEurope@terex.com Visit **www.genielift.co.uk/locations** to view our global locations list.

Worldwide Manufacturing And Distribution

Australia · Brazil · Caribbean · Central America · China · France · Germany · Italy · Japan · Korea · Mexico · Russia · Southeast Asia · Spain · Sweden · United Arab Emirates · United Kingdom · United States

Effective Date: Februrary, 2013. Product specifications and prices are subject to change without notice or obligation. The photographs and/or drawings in this document are for illustrative purposes only. Refer to the appropriate Operator's Manual for instructions on the proper use of this equipment. Failure to follow the appropriate Operator's Manual when using our equipment or to otherwise act irresponsibly may result in serious injury or death. The only warranty applicable to our equipment is the standard written warranty applicable to the particular product and sale and we make no other warranty, express or implied. Products and services listed may be trademarks, service marks or trade names of Terex Corporation and/or their subsidiaries in the USA and many other countries. Genie is a registered trademark of Terex South Dakota, Inc. © 2013 Terex Corporation.



www.genielift.co.uk www.genielift.me