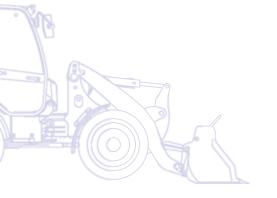
# KOMATSU



Wheel Loader

**WA65-6** 



ENGINE POWER 41,0 kW / 55,0 HP @ 2.350 rpm OPERATING WEIGHT 4.640 - 4.890 kg BUCKET CAPACITY

0,55 - 1,0 m<sup>3</sup>

### Walk-Around

Small but powerful! Our new Dash 6 compact wheel loaders further improve the features and benefits of their successful predecessors. No matter what the job is, the new models are more flexible, more versatile, and deliver top class performance. Compact and safe, comfortable and reliable, these powerful Dash 6 machines reflect Komatsu's long experience in wheel loader manufacturing, and the company's ongoing commitment to both security and a cleaner environment.

#### **Compact and safe**

- Excellent all-round visibility
- Low total height (2,46 m) for easy transportation
- Optimal dimensions for working in confined spaces
- Reversing light, back-up alarm and heated rear window



### **WA65-6**

**ENGINE POWER** 41,0 kW / 55,0 HP @ 2.350 rpm

> OPERATING WEIGHT 4.640 - 4.890 kg

BUCKET CAPACITY 0,55 - 1,0 m<sup>3</sup>

#### First-class operator comfort

- Largest cab in this class
- Quiet and ergonomic working environment
- Long wheel base for superior travelling comfort
- Easy entry cab
- High capacity air conditioning (optional)
- Electronic Controlled Suspension System (ECSS) (optional)





- Powerful Komatsu ecot3 engine
- Meets EU Stage IIIA and EPA Tier III
- Low operating costs
- Large 90 A alternator





#### **Easy maintenance**

- Tilting cab
- Longitudinally installed engine
- Wide opening engine hood
- Easy-access radiator
- Quick-access service side cover



Komatsu Satellite Monitoring System

### First-Class Operator Comfort



#### Simply more comfort

Just get in and get started – the well conceived cabin guarantees easy operation. All controls and gauges are ergonomically positioned to allow comfortable use. The multifunction lever enables convenient work equipment handling and directional control. Large glass surfaces and the standard heated rear window offer great visibility of the surrounding area – no matter the job.



### Total Versatility



#### Diverse and flexible

Komatsu's compact wheel loaders are an optimal choice for a wide range of applications. On construction sites, in the recycling industry or for agricultural jobs, with the hydraulic quick-coupler and a wide range of attachments, these machines are extremely versatile. When working with Komatsu pallet forks, the operator can rely on EF cinematic to transport loads parallel to the ground without readjusting the fork tines.

On uneven grounds the optional ECSS load stabiliser reduces shocks and increases productivity and comfort. Other optional equipment such as a wide core radiator, additional working lights or an immobilizer, are available on request.



### Powerful and Environmentally Friendly



### Compact and Safe

#### **Compact dimensions**

Low passages or confined construction sites? Those are the jobsites Komatsu compact wheel loaders are made for. The 40° angle of the articulated steering system reduces the turning radius to 3,68 m. The low height - less than 2,5 m - gives you the flexibility to go under even very low passages.

#### **Highest safety**

The low centre of gravity enhances stability and compact dimensions ensure an exceptional all-round visibility, resulting in maximum operational safety. Standard safety features such as the ROPS/FOPS cab, back-up alarm, reversing light and large mirrors add up to make the WA65-6 a truly safe machine.





### Easy maintenance

#### A reliable partner

Komatsu compact wheel loaders are known around the world for their robustness and durability. All maintenance and service can be done easily and quickly thanks to their unique tilting cab. The engine hood can be opened widely for a quick daily inspection, the electric equipment is well protected behind a maintenance cover inside the cab, and the easy-to-clean radiator is conveniently accessible.





Fast, easy and comfortable access to daily inspection points



Convenient air filter access



Side cover for quick maintenance access

### Komatsu Satellite Monitoring System



KOMTRAX™ is a revolutionary machine tracking system designed to save you time and money. You can now monitor your equipment anytime and anywhere. Use valuable machine data received via the KOMTRAX™ web site to optimise your maintenance planning and machine performances.



Machine working time - With the "daily working record" chart, get precise engine running time data: when your machine was started and when it was shut down, as well as total engine running time.



Fleet location - The machine list instantly locates all your machines, even those in other countries.

#### With KOMTRAX™, you can:

- Check when & where your machines are at work
- Be informed of unauthorized machine use or movement
- Set and receive e-mail notification for security alarms


For further details on KOMTRAX™, please ask your Komatsu dealer for the latest KOMTRAX™ brochure.



Alarm notifications - You can receive notification of alarms both via the KOMTRAX™ website and by e-mail.



Added security - The "engine lock" feature allows to program when a machine's engine can be started. And with "geo-fence", KOMTRAX<sup>TM</sup> sends notification every time your machine moves in or out of a predetermined operating area.



### Specifications

#### **ENGINE**

Model	Komatsu 4D95LWE-5
Engine power	
at rated engine speed	2.350 rpm
ISO 14396	41,0 kW/55,0 HP
SAE J1349	40,0 kW/53,6 HP
Max. torque/engine speed	
No. of cylinders	4
Bore × stroke	
Displacement	3,3 ltr
Injection system	Direct injection
Electrical system	12 V
Battery	
Alternator	90 A
Air filter type D	ry air filter with pre-filter
	and safety cartridge

#### **TRANSMISSION**

Drive system	Hydrostatic transmission,
switch	able in all directions under full power
Hydrostatic pump	1 variable piston pump
Hydrostatic motor	1 variable piston motor
Speed ranges (forwards/backw	ards)2/2
Travel speeds (forwards/backwa	ards)
1. speed range	0 - 5 km/h
2. speed range	0 - 20 km/h

#### **CHASSIS AND TYRES**

Туре	Low build rear axle oscillation for
	optimum stability and for best performance
	in earthmoving applications
System	4-wheel drive
Axles	Planetary rigid axles with automatic
	limited slip differentials in both axles
Oscillation	Rear axle oscillation for optimum stability,
	oscillation angle 10°
Tyres	12.0-18 (standard)

#### **SERVICE REFILL CAPACITIES**

Cooling system	9,1 ltr
Fuel tank	132 ltr
Engine oil	7,5 ltr
Hydraulic system	50 ltr
Front axle	8,4 ltr
Rear axle	8,4 ltr
Transfer box	1,3 ltr

#### **BRAKES**

Operating brakes	Combined inch/brake pedal actuates
	brakes on all four wheels via hydrostatic
	drive and dry disc at front axle
Parking brake	Dry disc

#### **HYDRAULIC SYSTEM**

System Open hydraulic syster	m
Working pressure200 ba	
Circulating capacity of the hydraulic pump53 ltr/mi	
No. of boom/bucket cylinders1/	/1
Type Double-actio	on
Bore diameter × stroke	
Boom cylinder95 × 670 mr	m
Bucket cylinder85 × 522 mr	m
Hydraulic control lever Multifunction leve	er
KinematicZ-Kinematic with highest breakout force	e.
Parallel movement whe	n
using dedicated fork tines	s.
Hydraulic cycle with rated load bucket filling	
Raise time5,3	s
Lowering time (empty)3,0	s
Dumping time	s

#### STEERING SYSTEM

System	
Type	Hydrostatic
Steering angle to either side	40°
Steering pump	Gear pump
Working pressure	175 bar
No. of steering cylinders	1
Type	Double-action
Bore diameter × stroke	70 × 363 mm
Smallest turn (outer edge of the tyre 12.0	-18)3.680 mm

#### **CABIN**

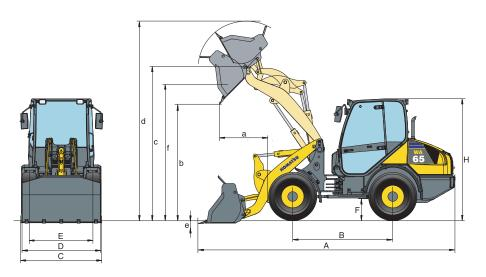
Cabin in conformity with ISO 3471 with ROPS (roll over protective structure) in conformity with SAE J1040c and FOPS (falling object protective structure) in conformity with ISO 3449. The pressurised cabin is mounted upon hydrobearings and is noise dampened. Tiltable for best servicing access.

#### **ENVIRONMENT**

Engine emissions	Fully complies with EU Stage IIIA and
	EPA Tier III exhaust emission regulations
Noise levels	.Noise levels (external/internal) fully comply
	2000/14/EC Stage II and 98/37/EC
Vibration levels (EN 1209	96:1997)*
Hand/arm	$\leq 2.5 \text{ m/s}^2 \text{ (uncertainty K = 0.6 m/s}^2\text{)}$
Body	

 $^{\ast}$  for the purpose of risk assessment under directive 2002/44/EC, please refer to ISO/TR 25398:2006.

## Dimensions & Performance Figures



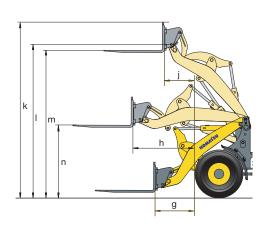
#### MEASUREMENTS AND WORKING SPECIFICATIONS

		Universal		Light materials	4-in-1
		w. teeth	w/o teeth	w/o teeth	w. teeth
Bucket capacity (heaped, ISO 7546)	m³	0,7	0,7	1,0	0,55
Sales code		C61	C11	C13	C16
Material density	t/m³	1,8	1,8	1,25	1,8
Bucket weight without teeth	kg	258	240	300	490
Static tipping load, straight	kg	3.650	3.770	3.630	3.500
Static tipping load, 40° articulated	kg	3.200	3.280	3.150	3.000
Breakout force hydraulic	kN	37,1	37,1	30,9	34,8
Lifting capability hydr. at ground level	kN	36,0	36,0	35,7	35,7
Operating weight	kg	4.660	4.640	4.700	4.890
Turning radius at corner of tyres	mm	3.680	3.680	3.680	3.680
Turning radius at bucket edge	mm	4.095	4.095	4.250	4.175
a Reach at 45°	mm	965	945	986	945
b Dump height at 45°	mm	2.430	2.450	2.310	2.395
c Hinge pin height	mm	3.115	3.115	3.115	3.115
d Height top edge of bucket	mm	4.060	4.060	4.000	3.910
e Digging depth	mm	95	95	165	135
f Max. loading height at 45°	mm	2.880	2.880	2.810	2.840
A Overall length, bucket grounded	mm	5.425	5.320	5.380	5.410
B Wheelbase	mm	2.050	2.050	2.050	2.050
C Bucket width	mm	1.660	1.660	1.870	1.700
D Width over tyres	mm	1.625	1.625	1.625	1.625
E Track width	mm	1.306	1.306	1.306	1.306
F Ground clearance	mm	280	280	280	280
H Overall height	mm	2.450	2.450	2.450	2.450

All measurements with tyres 12.0-18

#### PERFORMANCE FIGURES WITH FORK TINES

	Sales code		C24	C23
	Fork tine type		FEM IIA	FEM IIB
	Fork tine length	mm	1.200	1.200
g	Max. reach at ground level	mm	830	920
h	Max. reach	mm	1.305	1.305
j	Max. reach at max. stacking height	mm	665	665
k	Max. height fork-carrier	mm	3.570	3.565
Т	Hinge pin height	mm	3.115	3.115
m	Max. stacking height	mm	2.990	2.865
n	Height of forks at maximum reach	mm	1.445	1.325
	Max. tipping load, straight	kg	2.680	2.660
	Max. tipping load, articulated	kg	2.320	2.300
	Max. payload as per EN 474-3, 80%	kg	1.855	1.840
	Max. payload as per EN 474-3, 60%	kg	1.390	1.380
	Weight in working order with fork tines	kg	4.615	4.622



### **WA65-6**

### Standard and Optional Equipment

# ENGINE Komatsu 4D95LWE-5 ecot3 diesel engine, EU Stage IIIA compliant Alternator 90 A/12 V

# Alternator 90 A/12 V Starter motor 2,2 kW/12 V Battery 92 Ah/12 V

#### TRANSMISSION AND BRAKES

Combined inch/brake pedal	•
Creeping function	0

#### **CHASSIS AND TYRES**

Heavy-duty axles	•
LSD-differential front and rear	•
Various tyre types and sizes on request	0

#### **HYDRAULIC SYSTEM**

3-spool main control valve	•
Multifunction lever	•
Hydraulic quick-coupler	•
Electrical actuation of 3rd hydraulic circuit	•
Loader control with return-to-dig	0
Auto-inch valve	0
Biodegradable oil for hydraulic system	0

#### **SERVICE AND MAINTENANCE**

KOMTRAX™ - Komatsu satellite monitoring system	
Tool-set	•
Air cleaner system with cyclone pre-cleaner	0
Wide core radiator	0
Automatic central lubrication	0

#### **CABIN**

Spacious driver's cab with heating	•
Tilting cab	•
ROPS/FOPS frame according to SAE	•
All-round tinted glazing	•
Front laminated glass	•
Heated rear window	•
Rear window wiper	•
Sun visor	•
Adjustable steering column	•
Suspended seat	•
Seat belt (EU standard)	•
Adjustable wrist rest with integrated	_
small storage box	
Large storage box at left hand side	•
Instrument panel with gauges for speed,	
coolant temperature, fuel level,	•
air filter warning light etc.	
12 Volt power supply	•
Adjustable high comfort seat	0
Air conditioning	0
Radio	0
Sun reflection decal for cab/canopy roof	0

#### SAFETY EQUIPMENT

Emergency steering system	•
Horn	•
Back-up alarm	•
Beacon light	0
Immobilizer	0
Immobilizer with master key	0
Anti-drop valve	0
Battery main switch	0
Fire extinguisher	0

#### LIGHTING SYSTEM

Halogen headlights	•
Reversing lights	•
Additional lights front and rear	0
Xenon headlights, halogen rear lights	0

#### OTHER EQUIPMENT

Z-bar boom (parallel movement when using dedicated fork tines)	•
Counterweight	•
Electronically controlled suspension system load stabilizer (ECSS)	0
Special custom colour	0
Bucket level indicator	0

#### **ATTACHMENTS**

Bucket with or without teeth	0
4-in-1 bucket	0
Light material buckets	0
Fork carrier and tines	0
Cutting edge guard	0

Further work equipment, accessories and special application arrangements on request

All buckets and attachments quick-coupler mounted

Other attachments on request

- standard equipment
- o optional equipment

Your Komatsu partner:



### Komatsu Europe International NV

Mechelsesteenweg 586 B-1800 VILVOORDE (BELGIUM) Tel. +32-2-255 24 11

Fax +32-2-252 19 81 www.komatsu.eu

VESS002103 11/2010

Materials and specifications are subject to change without notice. **KOMATSU** is a trademark of Komatsu Ltd. Japan.